

### CH-ES24-230VO + CH-24MSPHCT-230VI

| Job Name:     | Date:         |  |
|---------------|---------------|--|
| Location:     | Approval:     |  |
| Engineer:     | Construction: |  |
| Submitted to: | Unit #:       |  |
| Submitted by: | Drawing #:    |  |
| Reference:    |               |  |

### **KEY FEATURES:**

- Two-way Draining Connection
- Activated Carbon Filter
- GoldFin Anti-Corrosive Coating
- Omni-Directional Airflow
- 12 Indoor Fan Speeds
- Refrigerant Leakage Detection
- Self Diagnosis Function
- Fresh Air Intake

| c |            |
|---|------------|
| ١ | Indonés Is |







#### **CEILING CASSETTE**











# **CH-ES24-230VO + CH-24MSPHCT-230VI**

| Indoor Model                                |                    |                                       | CH-24MSPHCT-230VI                                   |  |
|---|--------------------|---------------------------------------|---|--|
| Power supply                                |                    | V, Ph, Hz                             | 208-230V, 1Ph, 60Hz                                 |  |
| Communication wiring                        |                    |                                       | 14AWG*4   |  |
|   | Capacity           | Btu/h                                 | 24,000(8,100~26,200)                                |  |
| Cooling                                     | Input              | w                                     | 1,920(320~2,600)                                    |  |
|   | Rated current      | А                                     | 8.78(2.3~11.4)                                      |  |
|   | EER/EER2           | Btu/w                                 | 12.5  |  |
|   | SEER/SEER2         | Btu/w                                 | 21.5  |  |
|   | Capacity           | Btu/h                                 | 25,000(10,600~30,000)                               |  |
|   | Input              | W                                     | 2,210(630~2,900)                                    |  |
|   | Rated current      | А                                     | 10(4.3~13.0)  |  |
| leating at 47 °F                            | СОР                | W/W                                   | 3.32  |  |
|   | HSPF4/HSPF2-4      |                                       | 9.7   |  |
|   | HSPF5/HSPF2-5      |                                       | 7.8   |  |
| Indoor fan motor                            |                    | Qty                                   | 1   |  |
|   |                    | Input                                 | 45  |  |
|   |                    | RLA                                   | 1   |  |
| Indoor air flow (Turbo/Hi/Med/Lo) (No duct) |                    | CFM                                   | 764.71/705.88/635.29/547.06                         |  |
| ESP (range)                                 |                    | ln.wg.                                |   |  |
| Indoor noise level (Hi/Med/Lo)              |                    | dB(A)                                 | 49/46/43  |  |
| ehumidification                             |                    | L/H                                   | 5.18  |  |
|   | Dimensions (WxDxH) | inch                                  | 32.68x32.68x8.07                                    |  |
| ndoor unit                                  | Packing (WxDxH)    | inch                                  | 35.83x35.83x9.84                                    |  |
|   | Net/Gross weight   | lbs                                   | 47.18/55.34   |  |
| Drainage water pipe diameter                |                    | inch                                  | 1"  |  |
| Refrigerant piping (Liquid side/Gas side)   |                    | inch                                  | 3/8"/5/8"   |  |
| Design pressure                             |                    | PSIG                                  | 550/340   |  |
| Controller                                  |                    | · · · · · · · · · · · · · · · · · · · | RG10K-exclusive remote&120X or 120N wire controlled |  |
|   | Cooling            | F                                     | 60~90   |  |
| Room temperature                            | Heating            | F                                     | 32~86   |  |



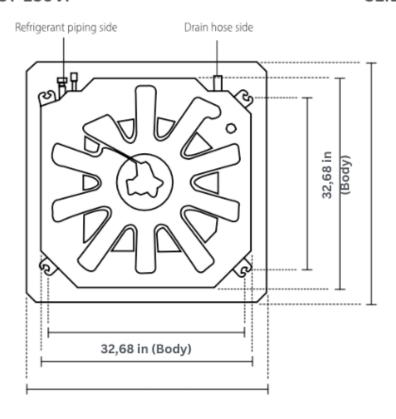
# **CH-ES24-230VO + CH-24MSPHCT-230VI**

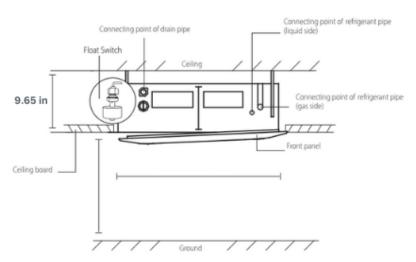
| Outdoor Model                              |                          |           | CH-ES24-230VO       |  |
|--|--------------------------|-----------|---------------------|--|
| Power supply                               |                          | V, Ph, Hz | 208-230V, 1Ph, 60Hz |  |
| Min. circuit ampacity                      |                          | A         | 23                  |  |
| Max. fuse                                  |                          | A         | 30                  |  |
| Compressor                                 | Model                    |           | KTM240D43UKT        |  |
|  | Туре                     |           | Twin-ROTARY         |  |
|  | Brand                    |           | GMCC                |  |
|  | Capacity                 | Btu/h     | 25,930              |  |
|  | Input                    | w         | 2,045               |  |
|  | Rated current (RLA)      | A         | 15.4                |  |
|  | Refrigerant oil          | OZ        | VG74 21             |  |
|  | Qty                      |           | 1                   |  |
| Outdoor fan motor                          | Input                    | W         | 150                 |  |
|  | RLA                      | A         | 0.5                 |  |
|  | Speed                    | r/min     | 900/450             |  |
| Outdoor air flow (Max)                     |                          | CFM       | 2,235.29            |  |
| Outdoor noise level (Max)                  |                          | dB(A)     | 61                  |  |
| Throttle type                              |                          |           | EXV+Throttle valve  |  |
|  | Dimensions (WxDxH)       | inch      | 37.24x16.14x31.89   |  |
| Outdoor unit                               | Packing (WxDxH)          | inch      | 42.91x19.69x34.84   |  |
|  | Net/Gross weight         | inch      | 124.78/134.92       |  |
|  | Туре                     |           | R410A               |  |
| Refrigerant                                | Precharge                | ft        | 25                  |  |
| Additional charge for 1/4                  | inch liquid pipe         | OZ        |                     |  |
| Additional charge for 3/8 inch liquid pipe |                          | OZ        | 0.32                |  |
|  | Liquid side/Gas side     | inch      | 3/8"/5/8"           |  |
| Refrigerant piping                         | Max. pipe length         | ft        | 164.04              |  |
|  | Max. difference in level | ft        | 82.02               |  |
| A collision to the control of              | Cooling                  | F         | -13~122             |  |
| Ambient temperature                        | Heating                  | F         | -13~75              |  |



### CH-24MSPHCT-230VI

### **CEILING CASSETTE**

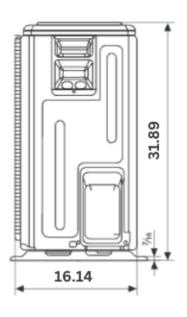


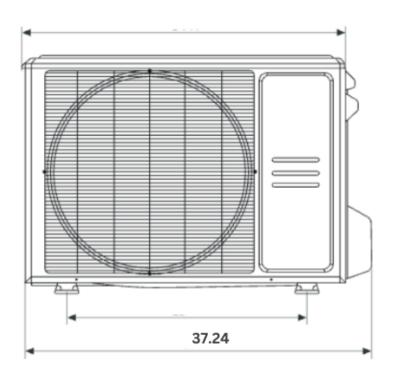


32.68x32.68x9.65



### CH-ES24-230VO





| Dimensions | Width | Depth | Height |
|------------|-------|-------|--------|
| Inches     | 37.24 | 16.14 | 31.89  |