

CH-ES24-230VO + CH-B24MOLVWM-230VI

Job Name:

Location:

Engineer:

Submitted to:

Submitted by:

Reference:

KEY FEATURES:

- Sleek, Modern Midnight Black Design
- Auto-Swing for horizontal louvers
- Genius Core ultra-low compressor speed of 12Hz
- 46° Freeze Protection
- Smart Kit Ready
- Turbo and Follow Me Mode



Approval:

Construction:

Unit #:

Drawing #:

NOTES:







R410/





Cooper&Hunter products are subject to continuous improvements. Cooper&Hunter reserves the right to modify product design, specifications and information in this data sheet without notice and without incurring any obligations. Actual unit design may differ from images shown in this submittal sheet.



CH-ES24-230VO + CH-B24MOLVWM-230VI

Indoor Model			CH-B24MOLVWM-230VI
Power supply		V, Ph, Hz	208-230V, 1Ph, 60Hz
Communication wiring			14AWG*4
Cooling	Capacity	Btu/h	24,000(9,200~25,000)
	Input	W	1,846(370~1,550)
	Rated current	A	8.02(2.4~6.8)
	EER/EER2	Btu/w	13
	SEER/SEER2	Btu/w	21
Heating at 47 °F	Capacity	Btu/h	26,000(10,350~26,410)
	Input	W	2,420(560~2,240)
	Rated current	A	10.35(3.6~9.8)
	СОР	W/W	3.15
	HSPF4/HSPF2-4		8.5
	HSPF5/HSPF2-5		6.3
Indoor fan motor		Qty	1
		Input	58
		RLA	0.38
Indoor air flow (Turbo/Hi/Med/Lo) (No duct)		CFM	760.59/601.18/458.82/382.35
ESP (range)		In.wg.	
Indoor noise level (Hi/Med/Lo)		dB(A)	48/40/28
Dehumidification		L/H	5.43
Indoor unit	Dimensions (WxDxH)	inch	42.64x9.61x13.23
	Packing (WxDxH)	inch	45.47x16.34x12.40
	Net/Gross weight	lbs	29.98/38.14
Drainage water pipe diameter		inch	5/8"
Refrigerant piping (Liquid side/Gas side)		inch	3/8"/5/8"
Design pressure		PSIG	550/340
Controller			RG10K-exclusive remote
Room temperature	Cooling	F	60~90
	Heating	F	32~86



CH-ES24-230VO + CH-B24MOLVWM-230VI

Outdoor Model			CH-ES24-230VO
Power supply		V, Ph, Hz	208-230V, 1Ph, 60Hz
Min. circuit ampacity		A	23
Max. fuse		A	30
Compressor	Model		KTM240D43UKT
	Туре		Twin-ROTARY
	Brand		GMCC
	Capacity	Btu/h	25,930
	Input	w	2,045
	Rated current (RLA)	A	15.4
	Refrigerant oil	OZ	VG74 21
	Qty		1
	Input	w	150
Outdoor fan motor	RLA	A	0.5
	Speed	r/min	900/450
Outdoor air flow (Max)		CFM	2,235.29
Outdoor noise level (Max)		dB(A)	62
Throttle type			EXV+Throttle valve
	Dimensions (WxDxH)	inch	37.24x16.14x31.89
Outdoor unit	Packing (WxDxH)	inch	42.91x19.69x34.84
	Net/Gross weight	inch	124.78/134.92
Refrigerant	Туре		R410A
	Precharge	ft	25
Additional charge for 1/4 inch liquid pipe		OZ	
Additional charge for 3/8 inch liquid pipe		OZ	0.32
Refrigerant piping	Liquid side/Gas side	inch	3/8"/5/8"
	Max. pipe length	ft	164.04
	Max. difference in level	ft	82.02
Ambient temperature	Cooling	F	-13~122
	Heating	F	-13~75



Olivia

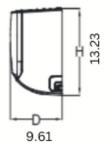
Units: in







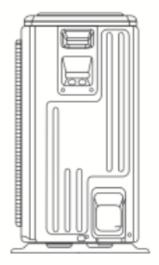
42.64

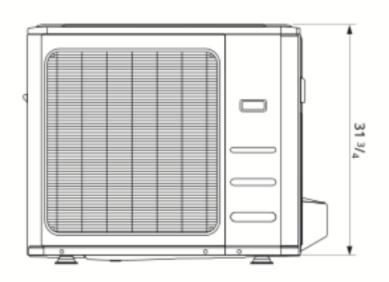


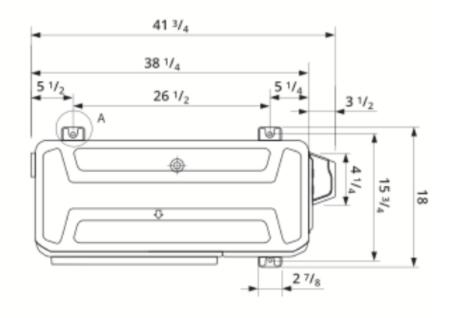


Dimension (WxDxH) 42.64x9.61x13.23











Cooper&Hunter products are subject to continuous improvements. Cooper&Hunter reserves the right to modify product design, specifications and information in this data sheet without notice and without incurring any obligations. Actual unit design may differ from images shown in this submittal sheet.