

CH-B06MOLVWM-230VI

Job Name:	Date:	
Location:	Approval:	
Engineer:	Construction:	
Submitted to:	Unit #:	
Submitted by:	Drawing #:	
Reference:		



KEY FEATURES:

- LED display
- Smart Kit Ready
- Quiet operation
- Multiple fan speeds (LOW/MED/HI/TURBO)
- Auto-swing for vertical louvers







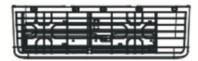


SPECIFICATIONS:					
Indoor Model			CH-B06MOLVWM-230VI		
Power Supply	Rated	V, Ph, Hz	208-230V, 1Ph, 60Hz		
Cooling	Rated Capacity	Btu/h	6,000		
Heating	Rated Capacity	Btu/h	7,000		
Minimum Circuit Ampacity (MCA)		А	3		
Max. Fuse		А	15		
Indoor Air Flow (Hi/Mi/Lo)		CFM	294.12/247.06/176.47/141.18		
Indoor Noise Level (Hi/Mi/Lo)		dB(A)	38.5/33/20.5		
External static presure (SlimDuct/AHU only)		in. WG			
Drainage water pipe diameter		inch	5/8"		
Diameter of refrigerant pipe (Liquid/Gas Side)		Inch	1/4" / 3/8"		
Dehumidification		Pnt/H	0.74		
Communication wiring			16AWG*4		
	Dimension (W×D×H)	inch	28.70x7.87x11.50		
Indoor	Packing (W×D×H)	inch	31.10x10.63x14.76		
	Net/Gross Weight	lbs.	17.64/22.49		

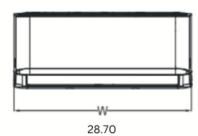


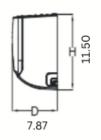


Units: in











Dimension (WxDxH) 28.70x7.87x11.50